

### Edwards Wealth Management AG Switzerland



# Investment Policy

# February 2020

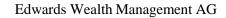
### Our market view in a nutshell – February 2020

- The new **coronavirus outbreak has dominated the headlines and shocked financial markets**. Although compared to the SARS epidemic, the new virus is proving to be less lethal, it is also becoming much more contagious, increasing the **risk of a global pandemic**. Fortunately, this time the Chinese authorities have reacted quickly and have taken decisive measures to stop the spread of the disease
- Currently, it is still too early to judge whether the virus can be controlled. The number of new cases will undoubtedly increase in the coming months, but in order to consider it as an isolated incident we need to observe a slowdown in the rate of disease spread
- Beyond the regrettable cost in human lives, from an economic perspective, we must try to discern whether the effects caused by the disease will be irreversible (destruction of capital or foregone consumption) or transitory (postponed investments or deferred consumption).
- More harmful long-term effects can be ruled out, since a vaccine should be ready in the coming months. However, the Chinese economy will be negatively affected and, depending on how seriously, there is a risk that the world economy may fall into a recession
- The epidemic has triggered a typical "risk-off" event in financial markets, with interest rates declining, volatility increasing, and credit spreads widening. However, the correction seems excessive, taking into account that the probability that the new disease may cause an economic recession is low
- The emergence of the coronavirus has taken the focus away from the latest batch of macroeconomic data, which points to a worldwide synchronized recovery in manufacturing. A lower probability of recession combined with extremely low interest rates continue to underpin risk assets. Equities in particular continue offering a very attractive risk premium, both in absolute terms (compared to its historical average) and in relative terms (compared to credit)

# **EWM Investment Policy**

Asset Class		View	Rationale	
	US Treasuries	=	Treasuries offer protection from a slowdown in growth, but we believe that current long-term yields are unatti preferring shorter maturities	
Fixed Income	US Credit	+	Corporate debt and High Yield currently offer the best combination of risk and return. We prefer medium maturities as yield curve has flattened considerably and there is little term premium to compensate for taking interest rate risk	
	European Sovereign	—	High quality debt in Euros presents a very unattractive combination of risk and return as current yields offer very little cushion to weather potential interest rates increases	
	European Credit	=	In European credit we only see value in subordinated debt, asset-backed securities and short-duration high yield	
	Emerging Markets	+	Emerging Markets currencies and spreads have adjusted significantly to a stronger dollar and the uncertainties around global growth. With the Fed signaling being closer to the neutral rate, we deem current levels to offer fair value	
Equities	US	+	After the recent market corrections and the increase in corporate earnings, valuations have improved. We have therefor increased our exposure to US equities, mostly through quality and growth oriented companies; favoring those that pay reliable dividends	
	Europe	=	From a relative valuation perspective, we like European stocks as they trade at lower multiples, and we expect profits to pick up as economic activity accelerates	
	Japan	=	Japanese stocks are the cheapest in developed markets, but have suffered recently due to sluggish growth, and concerns about global trade	
	Emerging Markets	=	Emerging markets have recovered significantly as the outlook for a stronger dollar and an economic slowdown subside. Consequently, we have seized the opportunity to reduce our exposure	
	Sectors & Themes	+	Beyond our core call for quality-growth companies, we favor Real Estate, Infrastructure and Biotechnology	
Alternative	Multi-Strategy Hedge Funds	-	Multi-strategy / multi-manager hedge funds with daily liquidity are having a disappointing performance, particularly when compared with other less risky alternatives, like short-term corporate bonds	
Alternative Investments	Commodities	-	In the present late-cycle environment, with inflation pressures remaining subdued, we see limited upside for commodities. However, we favor gold in the current negative real interest rates environment.	
	Private Equity	=	Investing in late-stage private equity provides access to the asset class with liquidity provision up to a certain degree	

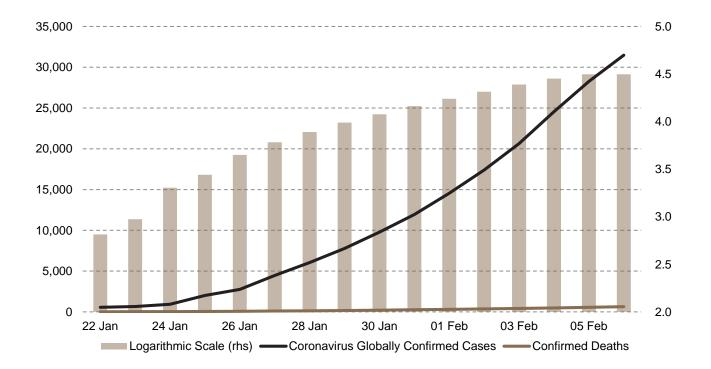






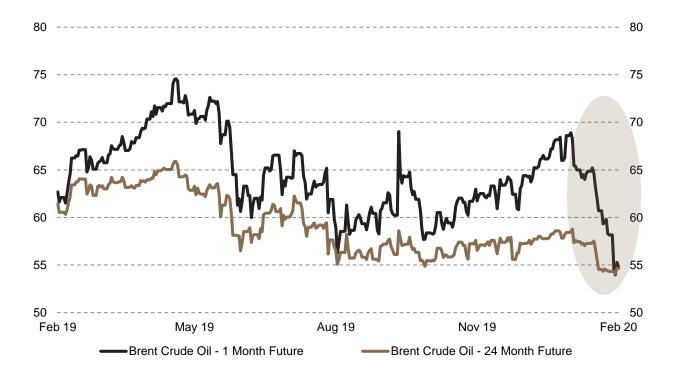


### Epidemic or pandemic?



- The outbreak of the new coronavirus is a good example of what economists call "external shocks" events that can have a profound economic impact, but are impossible to predict
- Compared to the **SARS epidemic**, the new virus is proving to be more contagious, but less lethal. Another difference is that this time the Chinese authorities have reacted more quickly. At this time, it is **critical that the spread of the disease begin to show signs of being under control**

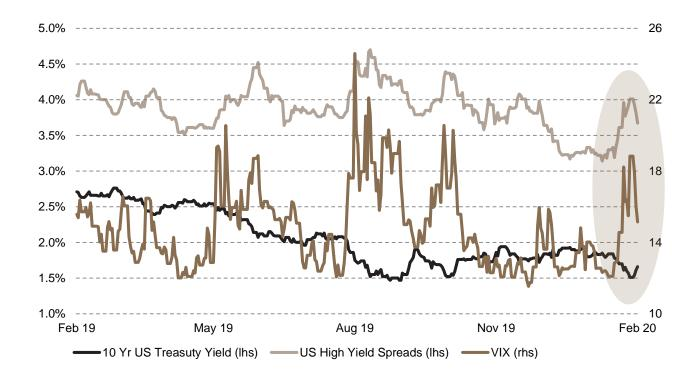
Source: Bloomberg



- We are always exposed to this type of unfortunate events, from an economic point of view, the relevant thing is to **assess** whether they can cause effects that are irreversible (destruction of capital or foregone consumption) or transitory (postponed investments or deferred consumption)
- At the moment, it seems that the **Chinese economy is going to take the worst part** due to transport restrictions and lower commercial activity. **Second-order effects** will also be felt in the global economy, particularly in the raw materials, luxury and transportation sectors

Source: Bloomberg

### Risk-Off

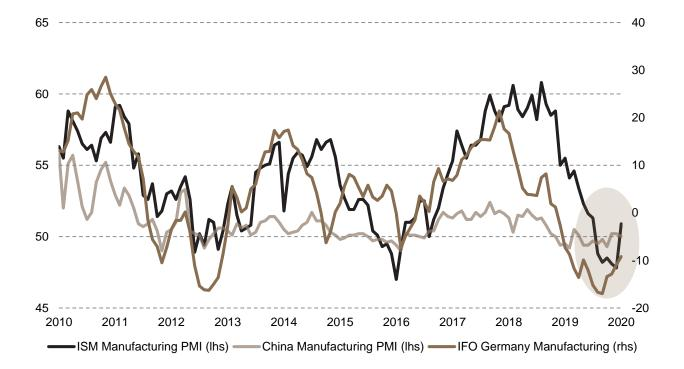


• Financial markets have reacted in the well-rehearsed "risk-off" fashion, with interest rates declining, volatility increasing, and credit spreads widening

• However, the correction seems excessive, taking into account that the probability that the new disease may cause an economic recession is low and, as a consequence, has already been partially reversed

Source: Bloomberg

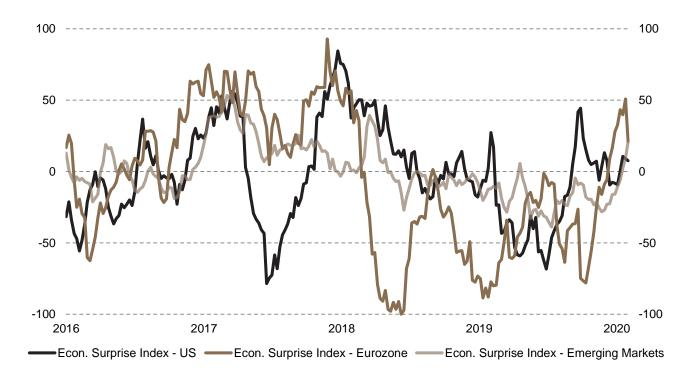
The global economy was turning the corner



- The virus outbreak has masked the improvement in macroeconomic data, particularly in the manufacturing sector, which continued pulling out of the bottom through January
- This provides **confirmatory evidence that the slowdown was mainly due to trade tensions** and, once the latter have been resolved, points to a continuation of the recovery



### Broad synchronized improvement

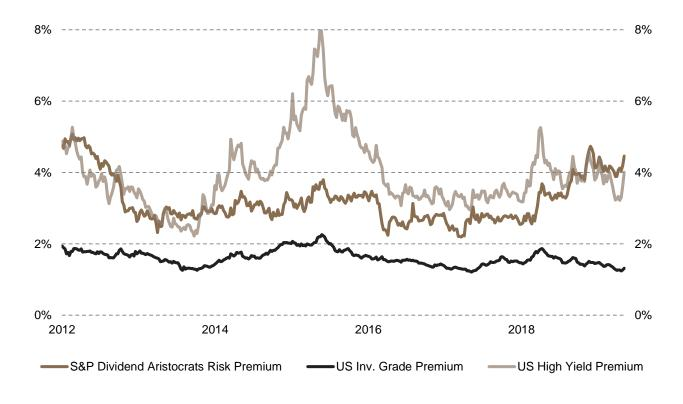


- The rebound in activity has been felt not only in the manufacturing sector, but also across a wide range of economic indicators
- In addition, economic conditions have **improved simultaneously in the main economic blocs**, which had not happened since 2017



Source: Bloomberg

### Equities still offering most value

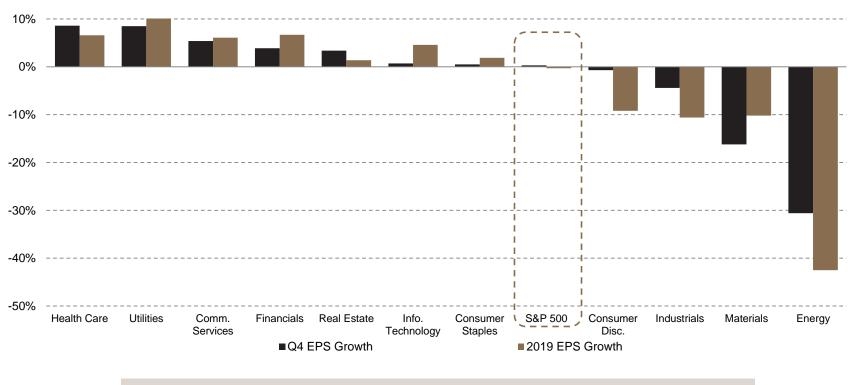


• The sharp decline in long-term interest rates continues to underpin risk assets

• Equities continue to offer a very attractive risk premium, both in absolute terms (compared to their historical average), and in relative terms (compared to credit)

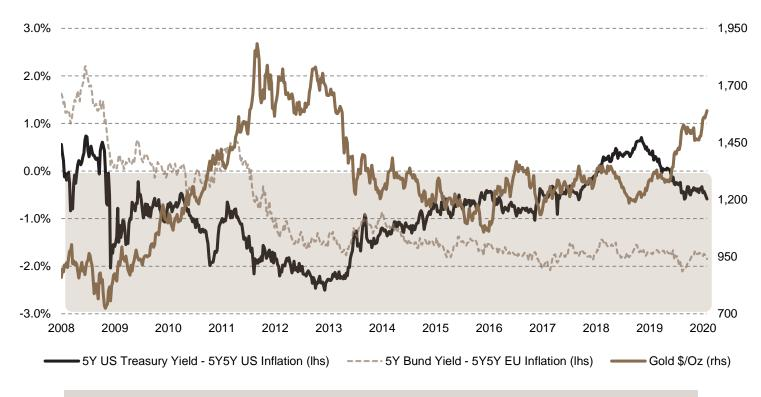


### Sector dispersion continues



- On average, corporate earnings in the last quarter have exceeded expectations, although by a smaller margin compared to previous quarters. In general, the year will close with a slight decrease in profits, after four consecutive quarters of contraction
- A growing dispersion across sectors can be observed, with the "new economy" having much better performance than the "old economy". We expect this trend to continue and, therefore, we favour "quality-growth" over "value" stocks

### Back to negative real interest rates

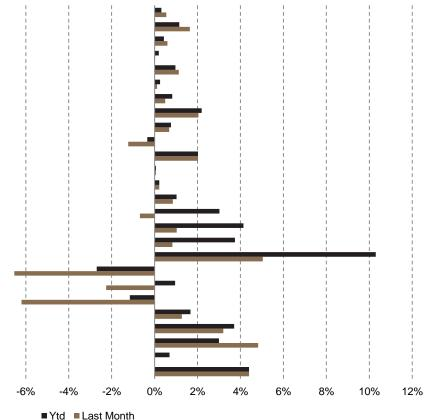


• Adjusting for inflation, interest rates have turn again negative. This reinforces the attractiveness of real assets such as gold, real estate and infrastructure

• In relation to the euro, the fundamentals of the dollar have weakened slightly, but it is still strongly supported by its higher real returns

### Model portfolio evolution

iShares \$ Treasury Bond 1-3yr UCITS ETF iShares \$ Treasury Bond 3-7yr UCITS ETF iShares USD Short Duration Corporate Bond Muzinich Short-Duration High Yield AB Mortgage Income Portfolio - A2 Arcano Low Volatility Europ. Inc USDh Neuberger Berman Corporate Hybrid GAM Star Credit Opportunities Neuberger Berman Short Duration EM Debt GAM Multibond Local Emerging Bond Bonus Certificate S&P 500 Bonus Certificate Euros Stoxx 50 Bonus Certificate SMI BNP Paribas TIER US x2 Index iShares Edge MSCI USA Quality Factor Wellington Global Quality Growth Portfolio Amundi - Polen Capital Global Growth iShares Global Clean Energy ETF UCITS ETF Polar Capital Biotechnology Fund SPDR S&P US Dividend Aristocrats UCITS ETF iShares MSCI Emerging Markets ETF Partners Group Listed Infrastructure Henderson Global Property Equities iShares Gold (CH) Franklin K2 Alternative Strategies Fund Partners Group Global Value\* -8%

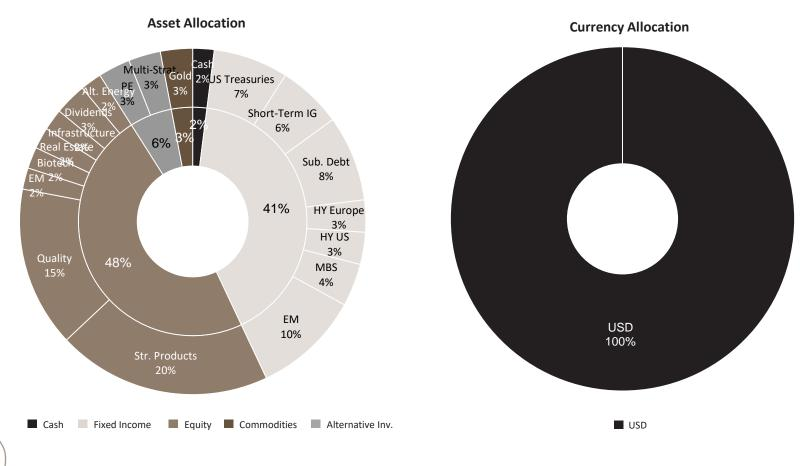


Source: Bloomberg ,as of February 6, 2020 \* Fund publishes monthly NAV with a 1 month of delay

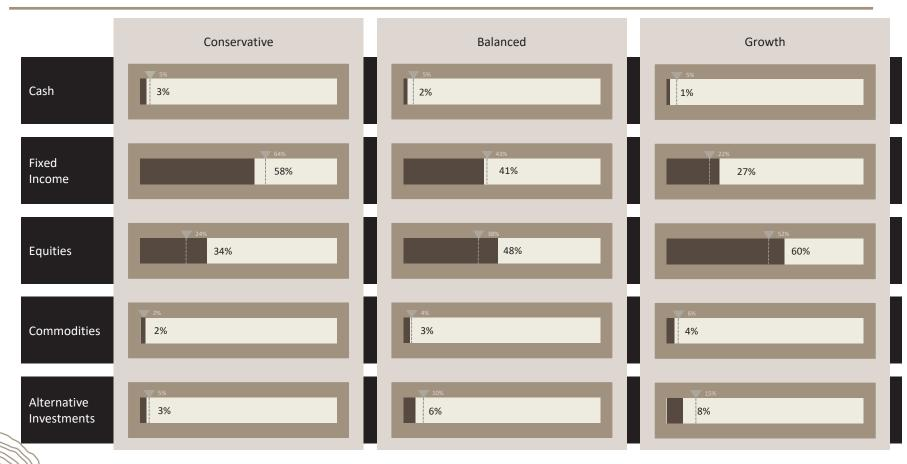
### Investment scenarios

	Scenario 1 Recession by political/policy accident	<b>Scenario 2</b> Goldilocks	Scenario 3 New regime				
Market impact Drivers	<ul> <li>Global economic slowdown caused by political accidents or policy errors (Trade war with China, EU breakup, a too aggressive Fed, etc.)</li> <li>Deflationary scenario due to a combination of low growth and structural factors, although the rise of protectionism would be inflationary</li> <li>The Fed will have to reverse curse, which would be complicated if inflation is rising</li> <li>Correction in credit due to a rise in defaults and a widening of corporate spreads</li> <li>Correction in equities due to lower projected earnings, though low rates will offer support</li> <li>Sovereign and IG credit to profit due to flight to quality and the continuation of an ultra-loose monetary policy globally</li> <li>USD neutral to weak as flight to quality is counterbalanced by low interest rates</li> <li>Commodities will fall</li> </ul>	<ul> <li>The fiscal stimulus in the US provides a short-term impulse to the global economy, but not enough to attain a higher growth trajectory</li> <li>Inflation, particularly in the US will pick-up, but remains subdued globally due to structural factors (demographics, low aggregated demand, deleveraging)</li> <li>The Fed will continue its normalization path</li> <li>Equities appreciate moderately, with Europe and Japan catching up with the US</li> <li>Credit spreads remain stable as the credit cycle is further elongated</li> <li>Sovereigns suffer as monetary policy is progressively normalized</li> <li>USD appreciate moderately due to higher interest rate differentials</li> <li>Commodity prices will rise in the short-term, normalizing once the impulse vanishes</li> </ul>	<ul> <li>Growth concerns dissipate, with economic activity accelerating in US, Europe and Japan</li> <li>Inflation in the US increases, as a consequence of president Trump's fiscal stimulus, and pulls other developed economies off deflation</li> <li>The Fed will have to step up the pace of rate increases and/or reduce balance sheet</li> <li>Impact on equities will depend on how much real economic growth is sustained, and how accommodative the Fed remains</li> <li>Sovereign and IG bonds will face steep losses due to higher rates, particularly if long-term inflation expectations rise</li> <li>Corporate credit will correct moderately if inflation comes together with higher growth</li> <li>The USD will appreciate, particularly against those currencies facing deflation</li> <li>Commodities will gain from higher inflation</li> </ul>				
Probability	35% <mark>(-5%)</mark>	45% (+5%)	20%				
Short-term catalyzers Fiscal stimulus in the US, improvement in macro-data globally, lower geopolitical tensions							
	<b>Other risks</b> Trade wars, Spread of populist political parties, China slowdown, Terrorism						
)]] ]] ]	Edwards Wealth Management AG						

### EWM Model Portfolio Balanced USD

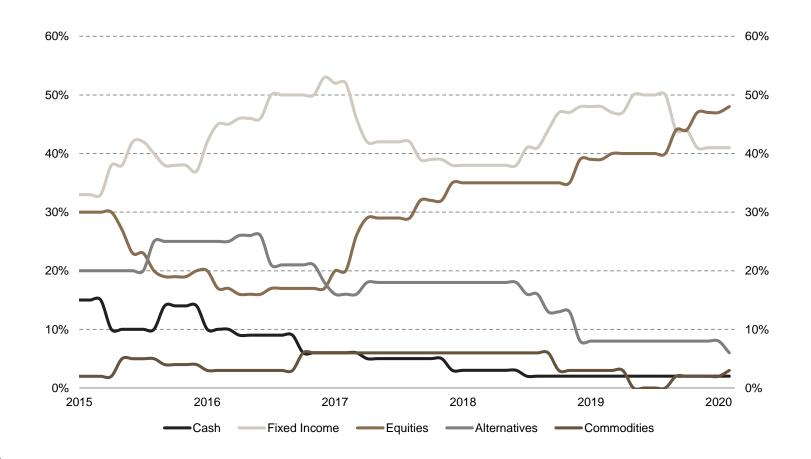


### **EWM Investment Profiles**

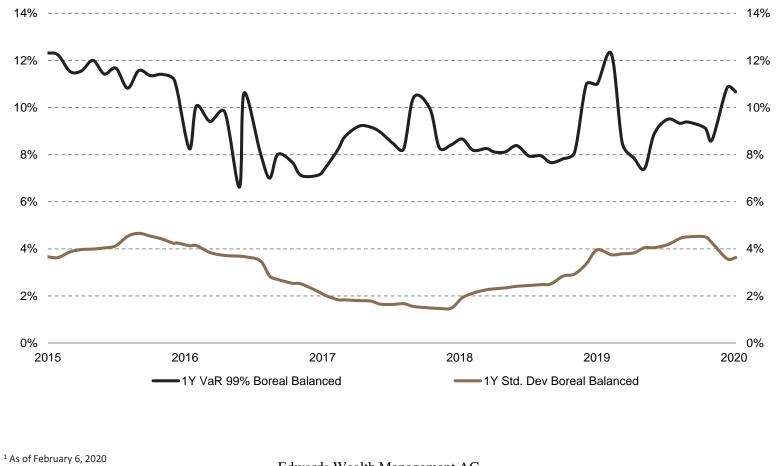


▼ Strategic Asset Allocation

### EWM Model Portfolio – Asset Allocation evolution

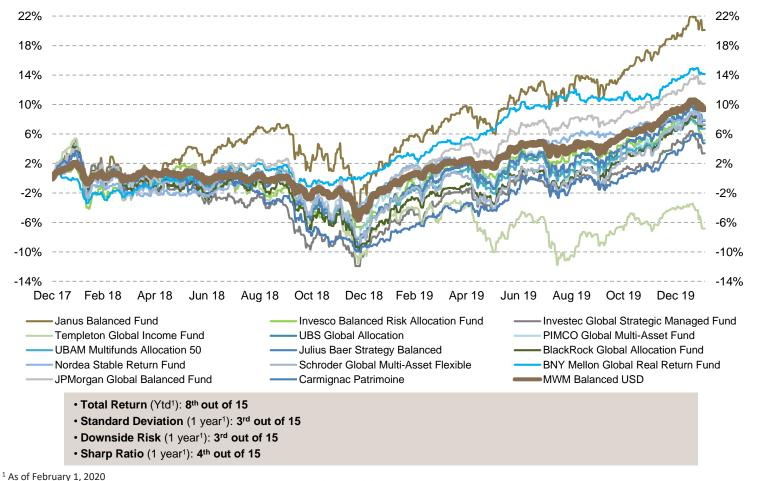


### EWM Model Portfolio – VaR evolution



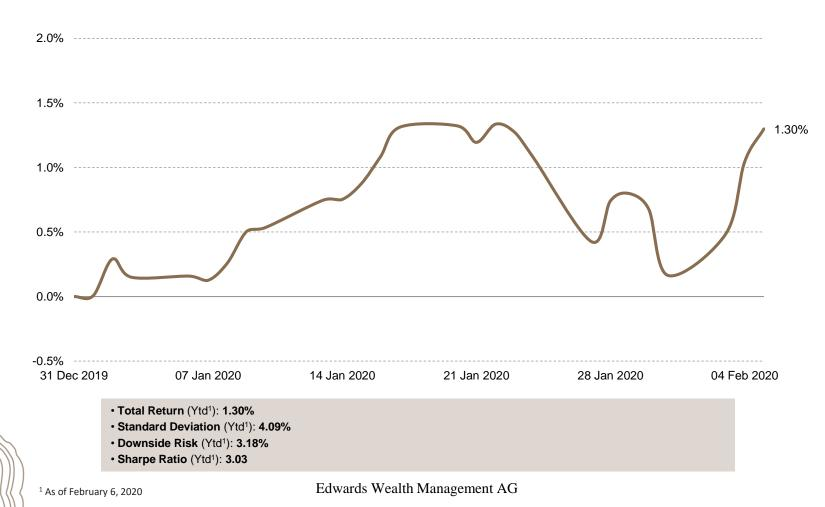
Source: Bloomberg

### EWM Model Portfolio - Peer comparison

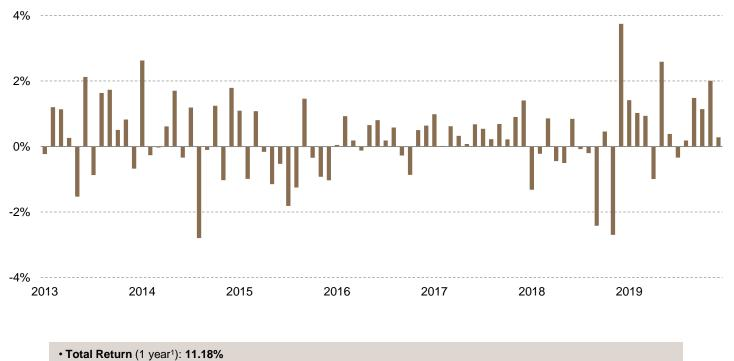


Source: Bloomberg

### EWM Model Portfolio - Ytd performance



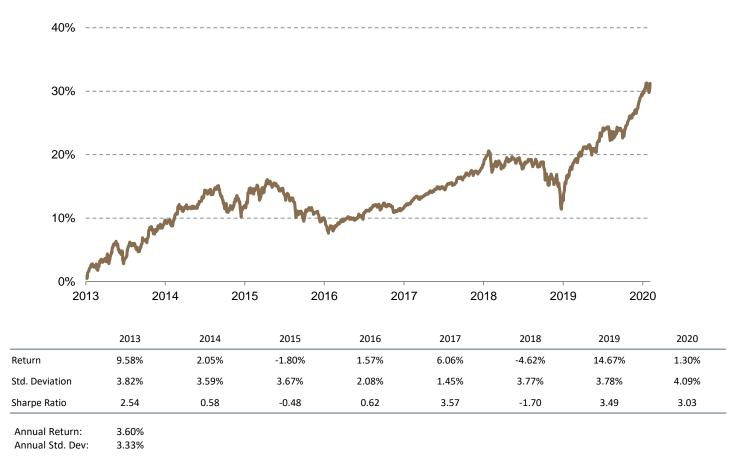
### EWM Model Portfolio – Historical performance (1)



• Total Return (3 year1): 16.55%

• Total Return (Since Jan 13<sup>1</sup>): 31.23%

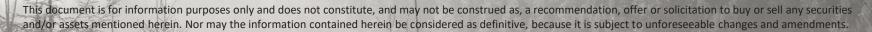
### EWM Model Portfolio – Historical performance (2)



<sup>1</sup> As of February 6, 2020



### Edwards Wealth Management AG Switzerland



Past performance does not guarantee future performance, and none of the information is intended to suggest that any of the returns set forth herein will be obtained in the future.

The fact that EWM can provide information regarding the status, development, evaluation, etc. in relation to markets or specific assets cannot be construed as a commitment or guarantee of performance; and EWM does not assume any liability for the performance of these assets or markets.

Data on investment stocks, their yields and other characteristics are based on or derived from information from reliable sources, which are generally available to the general public, and do not represent a commitment, warranty or liability of EWM.

The information contained herein: (1) is proprietary to Boreal Capital Management AG ("Boreal"); (2) may not be copied or distributed; and (3) is not warranted to be accurate, complete or timely. Boreal is not responsible for any damages or losses arising from any use of this information.